



CLASSIC

Interlocking Paving Stones















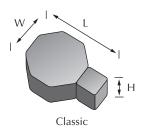
HAVE QUESTIONS?

Call 1-800-776-6690 or contact us at basalite.com

CLASSIC

Interlocking Paving Stones





NAME	METRIC SIZE	U.S. SIZE	HEIGHT	APPLICATIONS			ARCHITECTURAL FINISHES					CHAMFER	SQ.FT./
				庆			STANDARD	GROUND FACE	SHOT BLAST	SHOT BLAST GROUND FACE	TUMBLED	WIDTH	PALLET
Classic	154mm W x 220mm L	6.06" W x 8.66" L	60mm	х	Х		х					6mm	104

For design consideration add 1.5 mm or .06 " to the W and L dimensions to allow for the spacers.









605 Industrial Way Dixon, CA 95620 **800-776-6690** 11888 West Linne Rd. Tracy, CA 95376 **800-776-6690** 1201 Golden State Blvd. Selma, CA 93662 **559-896-0753**













