

MISSION PAVER

Interlocking Paving Stones





Customize products to suit your project. Basalite can create a custom hue just for you or select a paver color from our pallette designed specifically for architects and designers.

SEE COLORS





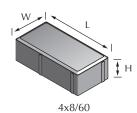
HAVE QUESTIONS?

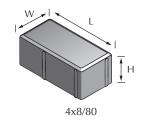
Call 1-800-776-6690 or email commercialpavers@basalite.com

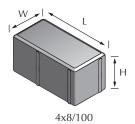
MISSION PAVER

Interlocking Paving Stones









NAME	METRIC SIZE	U.S. SIZE	HEIGHT	APPLICATIONS			ARCHITECTURAL FINISHES					CHAMFER	SQ.FT./
				庆			STANDARD	GROUND FACE	SHOT BLAST	SHOT BLAST GROUND FACE	TUMBLED	WIDTH	PALLET
4x8/60	98mm W x 198mm L	3.85" W x 7.795" L	60mm	х	х		х	х	Х	Х	Х	6mm	113
4x8/80	98mm W x 198mm L	3.85" W x 7.795" L	80mm	Х	Х	X*	X	X	Х	x	X	6mm	82.6
4x8/100	98mm W x 198mm L	3.85" W x 7.795" L	100mm	Х	X	Х*	X	x	х	x	x	6mm	82.6

For design consideration add 1.5mm or .06" to the W and L dimensions to allow for the spacers.

^{*}Ideal size/thickness for pavements designed to handle heavy vehicles such as transports, buses and fire trucks.



PEDESTRIAN

Indicates product is suitable for projects with pedestrian use.



LIGHT-DUTY VEHICULAR

Indicates product is suitable for light-duty vehicular projects like driveways and parking stalls.



COMMERCIAL VEHICULAR

Indicates product is suitable for commercial vehicular projects like parking lots and roadways.



605 Industrial Way Dixon, CA 95620 **800-776-6690** 11888 West Linne Rd. Tracy, CA 95376 **800-776-6690** 1201 Golden State Blvd. Selma, CA 93662 **559-896-0753**













