

MISSION

PAVER PATTERNS





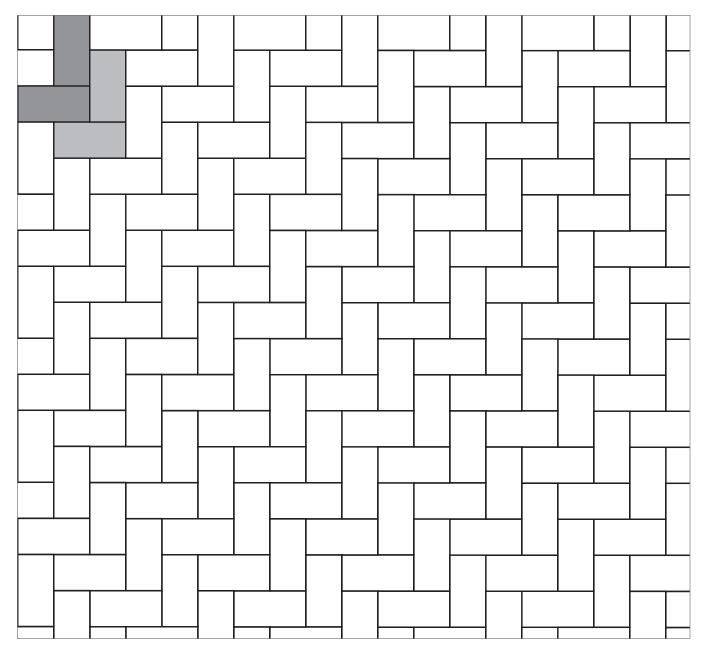


Great Hardscapes Start Here®





90 Degree Herringbone Pattern 100% 4x8



NAME	UNITS/PALLET	SQ. FT./PALLET		
4x8/60	113	113		
4x8/80	396	82.6		
4x8/100	396	82.6		




PROJECT ESTIMATOR TOOL





45 Degree Herringbone Pattern 100% 4x8



NAME	UNITS/PALLET	SQ. FT./PALLET		
4x8/60	113	113		
4x8/80	396	82.6		
4x8/100	396	82.6		




PROJECT ESTIMATOR TOOL





Double Basket Weave Pattern

100% 4x8



NAME	UNITS/PALLET	SQ. FT./PALLET		
4x8/60	113	113		
4x8/80	396	82.6		
4x8/100	396	82.6		




PROJECT ESTIMATOR TOOL





Single Basket Weave Pattern



NAME	UNITS/PALLET	SQ. FT./PALLET		
4x8/60	113	113		
4x8/80	396	82.6		
4x8/100	396	82.6		



PROJECT ESTIMATOR TOOL





Running Bond Pattern

					<u> </u>	<u> </u>	
			<u> </u>	<u> </u>	<u> </u>		
		•				·	
	,					'	
			<u> </u>				
		•					
	·	-					
	·	•					
,			<u> </u>				

NAME	UNITS/PALLET	SQ. FT./PALLET		
4x8/60	113	113		
4x8/80	396	82.6		
4x8/100	396	82.6		



PROJECT ESTIMATOR TOOL

LOCALLY MADE

Our state-of-the-art facility enables us to control every step of the manufacturing process, ensuring that the highest 4x8s of quality pavers, walls, outdoor living kits and packaged concrete products are delivered to you.

basalite.com

605 Industrial Way Dixon, CA 95620 800-776-6690

11888 West Linne Rd. Tracy, CA 95376 800-776-6690

1201 Golden State Blvd. Selma, CA 93662 559-896-0753



FOLLOW US











