

# PREMIER SMOOTH

PAVERS /SMOOTH





POSITANO



TORINO



OCEANSIDE



BODEGA DUNES



MIDNIGHT TERRACE



SEASCAPE



CHARCOAL (6x9 Border only)



**REQUEST SAMPLES**Need product samples? <u>Contact us at basalite.com</u> or call 1-800-776-6690.



**TECHNICAL DOCUMENTS** 

To see specifications, construction details and installation guides. Click Here

# PREMIER SMOOTH

PAVERS /SMOOTH



| Name   | Metric Size       | U.S. Size           | Height | Applications |   |  |           | Units                  | Sq. Ft. |
|--------|-------------------|---------------------|--------|--------------|---|--|-----------|------------------------|---------|
|        |                   |                     |        | 庆            |   |  | Weight    | /Pallet                | /Pallet |
| 6x12   | 148mm W x 298mm L | 5.83" W x 11.73" L  |        |              |   |  |           | 96 (6x12), 64 (9x12),  |         |
| 9x12   | 223mm W x 298mm L | 8.78" W x 11.73" L  | 60mm   | х            | x |  | 3,378 lbs | 32 (12x12) for a full  | 121.9   |
| 12x12  | 298mm W x 298mm L | 11.73" W x 11.73"   |        |              |   |  |           | pallet quantity of 192 |         |
| *6x9   | 148mm W x 223mm L | 5.83" W x 8.78" L   | 60mm   | Х            | х |  | 9.4 lbs   | 280                    | 120     |
| *12x18 | 298mm W x 448mm L | 11.73" W x 17.64" L | 60mm   | Х            |   |  | 37.5 lbs  | 64                     | 92      |

For design consideration add 1.5mm or .06" to the W and L dimensions to allow for the spacers. \*6x9 and 12x18 are palletized and sold separately.



#### **PEDESTRIAN**

Indicates product is suitable for projects with pedestrian use.



#### LIGHT-DUTY VEHICULAR

Indicates product is suitable for light-duty vehicular projects like driveways and parking stalls.



#### COMMERCIAL VEHICULAR


Indicates product is suitable for commercial vehicular projects like parking lots and roadways.

## **Pallet Configuration**

One pallet layer = 8 (9x12) - 12 (6x12) - 4 (12x12)

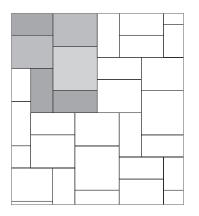


## **Repeating Pattern**



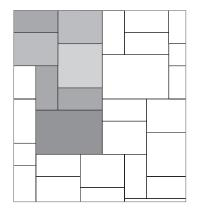
## 3 Piece Combo Pattern

100% Combo Pallet



### 4 Piece Combo Pattern

73% Combo Pallet and 27% 12x18





605 Industrial Way Dixon, CA 95620 **800-776-6690**  11888 West Linne Rd. Tracy, CA 95376 **800-776-6690**  1201 Golden State Blvd. Selma, CA 93662 **559-896-0753**  **FOLLOW US** 











