



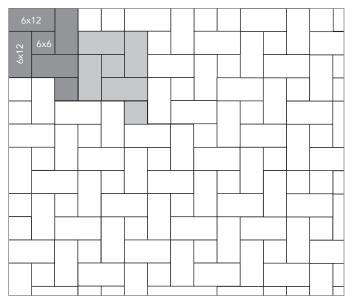
# **ARTISAN SLATE PREMIER**

PAVER PATTERNS

Grey shaded area in patterns indicate repeating pattern.

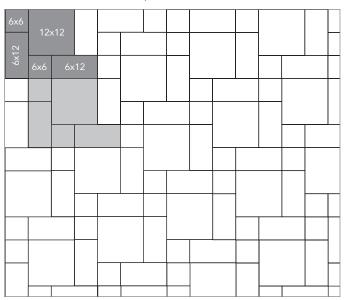
### Pinwheel

80% 6x12 and 20% 6x6



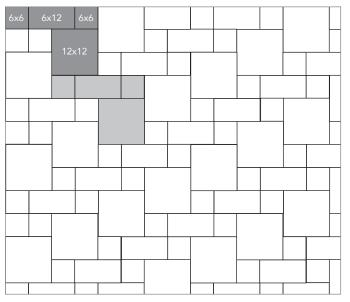
## Premier

40% 12x12, 40% 6x12 and 20% 6x6



## Diamond

50% 12x12, 25% 6x12 and 25% 6x6



## Herringbone Blend

66% 6x12 and 34% 6x6

6×12								Ц
(9)								
6x6	6×	:12						
								П
								$\Box$

NAME	UNITS/PALLET	SQ. FT./PALLET			
6x6	448	108			
6x12	224	108			
12x12	112	108			



## PROJECT ESTIMATOR TOOL

Quickly calculate the amount of product required for your project by using the Basalite Project Estimator. Visit basalite.com or click here to use the Project Estimator.



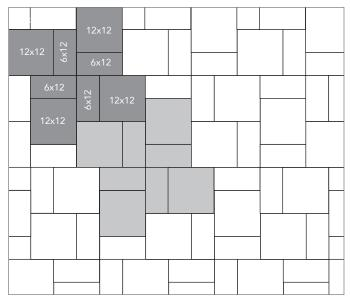
# **ARTISAN SLATE PREMIER**

PAVER PATTERNS

Grey shaded area in patterns indicate repeating pattern.

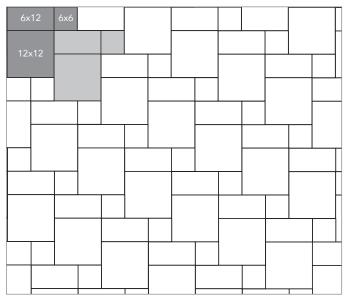
## **Blend**

40% 6x12 and 60% 12x12



## Premier Random 1

58% 12x12, 28% 6x12 and 14% 6x6



NAME	UNITS/PALLET	SQ. FT./PALLET			
6x6	448	108			
6x12	224	108			
12x12	112	108			

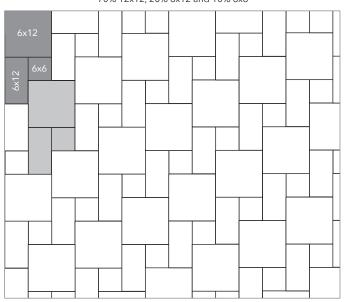
### Plaid

45% 12x12, 45% 6x12 and 10% 6x6

6x12	6x6				
12x12	6×12				
					ĺ

### Premier Random 2

70% 12x12, 20% 6x12 and 10% 6x6



## **PROJECT ESTIMATOR TOOL**

Quickly calculate the amount of product required for your project by using the Basalite Project Estimator. Visit basalite.com or click here to use the Project Estimator.



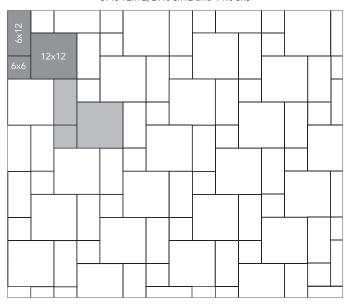
# **ARTISAN SLATE PREMIER**

PAVER PATTERNS

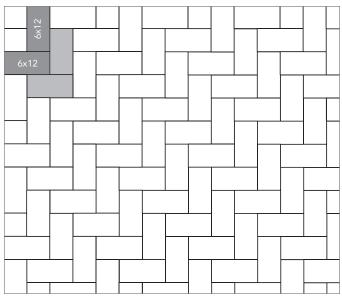
Grey shaded area in patterns indicate repeating pattern.

### 3 Piece Pattern #7

57% 12x12, 29% 6x12 and 14% 6x6

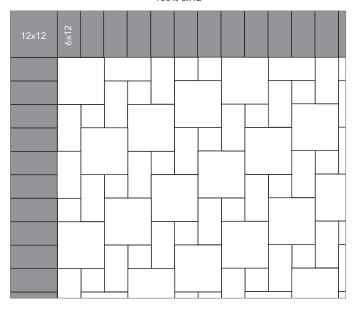


## 90 Degree Herringbone 100% 6x12



## Soldier Course Border

100% 6x12



## Sailor Course Border

100% 6x12

6x6	6x12											
												Ц
												L
												_

#### NAME UNITS/PALLET SQ. FT./PALLET 6x6 448 108 224 108 6x12 12x12 112 108

## PROJECT ESTIMATOR TOOL

Quickly calculate the amount of product required for your project by using the Basalite Project Estimator. Visit basalite.com or click here to use the Project Estimator.

# **LOCALLY MADE**

Our state-of-the-art facility enables us to control every step of the manufacturing process, ensuring that the highest standards of quality pavers, walls, outdoor living kits and packaged concrete products are delivered to you.



**FOLLOW US** 













basalite.com

3299 International Place Dupont, WA 98327 253-964-5000